



Integrated: — Ball valves for outlet, calibration column and drainage — Auxiliary ports: pulsation dampener, washing port, transport/dilution water and secondary pumps — Adjustable back pressure valve — Adjustable pressure relief valve — Pressure gauge with isolator — Bleed valve

DICE DOSING MODULE DM SERIES. FLOODED SUCTION & SUCTION LIFT. MATERIAL PVDF. CONNECTIONS 1/2"

Contact us for the DS & DM IOM

Leadtime is usually 2 to 4 weeks

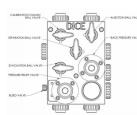


SKU: DIM2X-DDXX-XXXXXXZX
Stock: Out of stock contact us for lead time
Categories: <u>Dice Dosing Module</u>

Part Number DIM2X-DDXX-XXXXXXZX

GALLERY IMAGES

DICE[™] DM



PFC eStore Pumps, Filters & Controls store with B2B solution





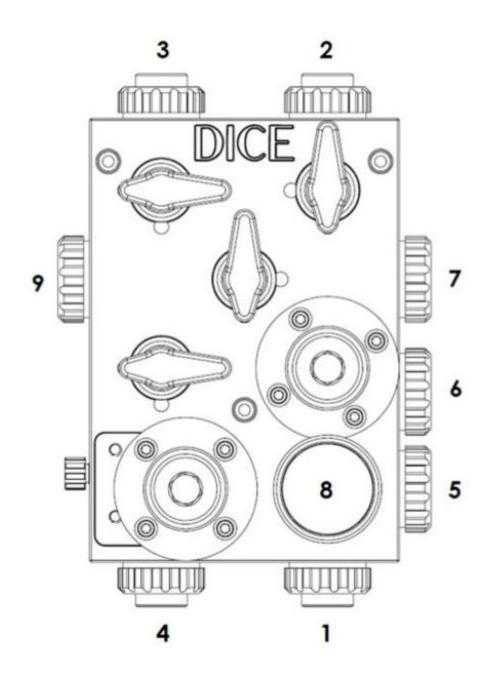
PRODUCT DESCRIPTION

Use the chart below to select the location of each connector





DICE™ DM FLOODED SUCTION





www.pfcestore.com - 763-425-7890 / 800-328-2350 Choices of connectors

Connectors

As per numbers in Model Number Nomenclature



Choices of connectors

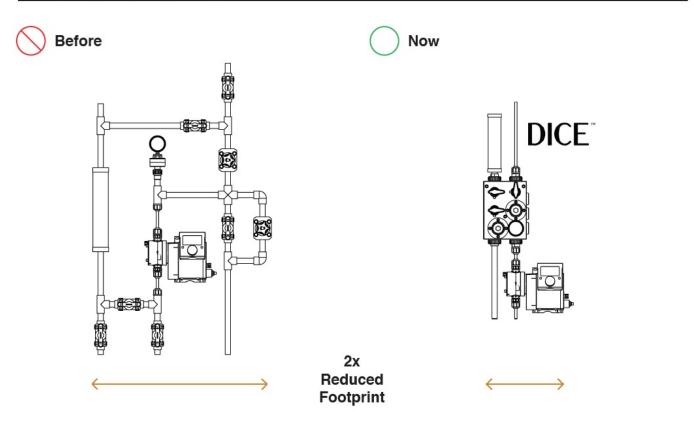






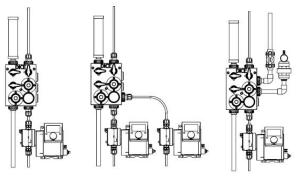


INTRODUCING DICE™

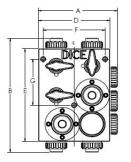


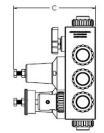


TYPICAL INSTALLATIONS



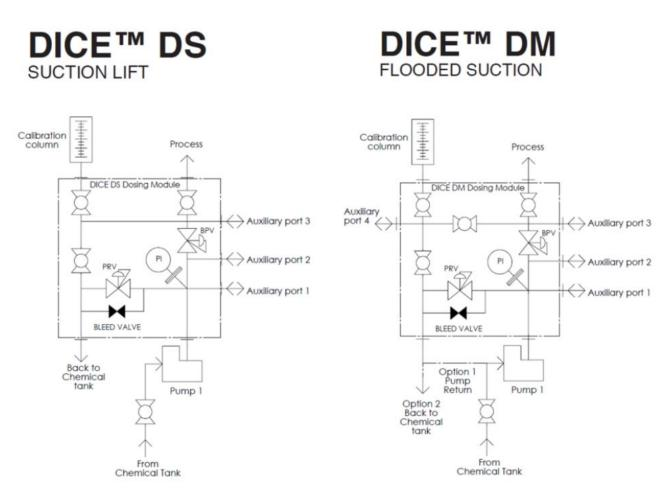
DIMENSIONS





			DI	MENSION	IS mm (in)			ç.
Size		A	В	С	D	E	F	G
1/2"	DS	187,4 (7.38)	280,8 (11.05)	193,4 (7.61)	168,9 (6.65)	228,6 (9.00)	146,9 (5.78)	113,9 (4.48)
	DM	218,6 (8.61)	312,5 (12.30)	193,4 (7.61)	181,6 (7.15)	260,3 (10.25)	159,6 (6.28)	145,7 (5.73)
1"	DM	269,0 (10.59)	376,0 (14.80)	232,7 (9.16)	223,0 (8.78)	296,0 (11.65)	194,0 (7.64)	150,0 (5.90)





ADDITIONAL INFORMATION

Weight	30 lbs
Dimensions	$14 \times 14 \times 16$ in