

Company name: Specs

Created by: Phone:

Date: 12/4/2018

Position	Count	Description
	1	DDE 6-10



Product photo could vary from the actual product

Product No.: 97721059

DDE 6-10 B-PVC/E/C-X-31U7U7BG

The SMART Digital DDE is a compact positive displacement, diaphragm dosing pump with variable-speed drive (stepper motor) and intelligent control electronics with minimum energy consumption. The SMART Digital Dosing series operates at full stroke length to ensure optimum accuracy, priming and suction, even for degassing liquids. The duration of each discharge stroke varies according to the capacity set, resulting in optimum smooth and continuous discharge flow.

The click-stop mounting plate allows installation in three different positions without using any additional accessories. The dosing flow can be adjusted by means of an adjustment knob on a logarithmical scale from 0.1-100%.

The dosing head is composed of:

- Long lifetime and universal chemical resistant Full-PTFE diaphragm.
- Double ball valves for highest dosing accuracy.
- Deaeration valve for easy start-up.

Operation modes:

- Manual dosing from 0.1 to 100%.

Other features

- Mechanical lock to protect the pump against unauthorised access.

Technical:

Type key: DDE 6-10 B-PVC/E/C-X-31U7U7BG

Max. Flow: 1.585 US gal/hour

Min flow: 6.0 ml/h Turn-down ratio: 1:1000

Approvals on nameplate: CE,CSA-US,NSF61,RCM

Valve type: Standard Maximum viscosity at 100 %: 50 mPas

Maximum viscosity in slow mode 50 %: N/A mPas Maximum viscosity in slow mode 25 %: N/A mPas

Accuracy of repeatability: 5 %



Company name: Specs Created by: Phone:

Date: 12/4/2018

			Date:	12/4/2010
Position	Count	Description		
		Materials:		
		Dosing head:	PVC (Polyvinyl chloride)	
		Valve ball:	Ceramic	
		Gasket:	EPDM	
		Installation:		
		Range of ambient temperature:		
		Maximum operating pressure:	145 psi	
		Installation set: Installation type:	NO No installation set	
		Pump inlet:	0.17x 1/4, 1/4x3/8, 3/8x1	/2"
		Pump outlet:	0.17x 1/4, 1/4x3/8, 3/8x1	
		Max. Suction lift during operation		,_
		Max. Suction lift during priming:		
		31		
		Liquid:		
		Pumped liquid:	Water	
		Liquid temperature range:	14 113 °F	
		Liquid temperature during opera		
		Density:	62.29 lb/ft ³	
		Electrical data:		
		Maximum power input - P1:	19 W	
		Main frequency:	60 Hz	
		Rated voltage:	1 x 100-240 V	
		Enclosure class (IEC 34-5):	IP65 / NEMA 4X	
		Length of cable:	4.922 ft	
		Type of cable plug:	USA, Canada	
		Inrush current:	25A at 230V for 2ms	
		Controls:		
		Control variant:	В	
		Ext. Stop input:	NO	
		Zxii Gtop iiipati		
		Others:		
		Net weight:	4.41 lb	
		Gross weight:	6.62 lb	
		Custom tariff no.:	8413.50.0050	
	I	I		

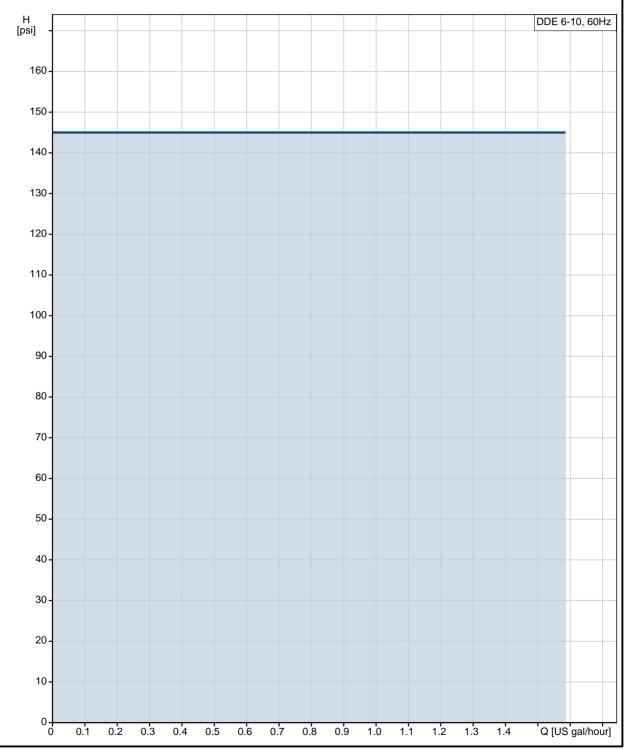


Company name: Specs

Created by: Phone:

Date: 12/4/2018

97721059 DDE 6-10 60 Hz






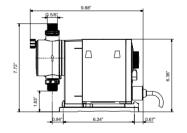
Company name: Specs Created by: Phone:

12/4/2018 Date:

Description	Value
General information:	DDE 0.40
Product name:	DDE 6-10
Product No.:	97721059
EAN:	5710622711790
Technical:	
Type key:	DDE 6-10 B-PVC/E/C-X-31U7 U7BG
Max. Flow:	1.585 US gal/hour
Min flow:	6.0 ml/h
Turn-down ratio:	1:1000
Approvals on nameplate:	CE,CSA-US,NSF61, RCM
Valve type:	Standard
Maximum viscosity at 100 %:	50 mPas
Maximum viscosity in slow mode 50 %:	N/A mPas
Maximum viscosity in slow mode 25 %:	N/A mPas
Accuracy of repeatability:	5 %
Materials:	
Dosing head:	PVC (Polyvinyl chloride)
Valve ball:	Ceramic
Gasket:	EPDM
Installation:	
Range of ambient temperature:	32 113 °F
Maximum operating pressure:	145 psi
Installation set:	NO
Installation type:	No installation set
Pump inlet:	0.17x 1/4, 1/4x3/8, 3/8x1/2"
Pump outlet:	0.17x 1/4, 1/4x3/8, 3/8x1/2"
Max. Suction lift during operation:	19.69 ft
Max. Suction lift during priming:	6.562 ft
Liquid:	
Pumped liquid:	Water
Liquid temperature range:	14 113 °F
Liquid temperature during operation:	68 °F
Density:	62.29 lb/ft ³
Electrical data:	
Maximum power input - P1:	19 W
Main frequency:	60 Hz
Rated voltage:	1 x 100-240 V
Enclosure class (IEC 34-5):	IP65 / NEMA 4X
Length of cable:	4.922 ft
Type of cable plug:	USA, Canada
Inrush current:	25A at 230V for 2ms
Controls:	
Control variant:	В

H [psi]	DDE 6-10, 60Hz
160 -	
150 -	
140 -	
130 -	
120 -	
110 -	
100 -	
90 -	
80 -	
70 -	
60 -	
50 -	
40 -	
30 -	
20 -	
10 -	
0-0	0.2 0.4 0.6 0.8 1.0 1.2 Q [US gal/hour]







Company name: Specs Created by: Phone:

Date: 12/4/2018

Description	Value
Ext. Stop input:	NO
Others:	
Net weight:	4.41 lb
Gross weight:	6.62 lb
Custom tariff no.:	8413.50.0050

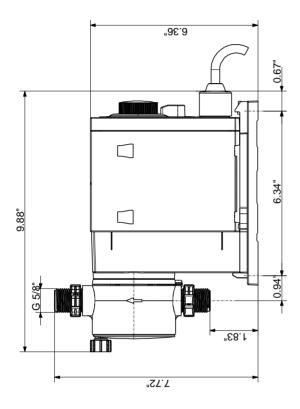


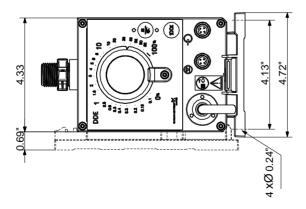
Company name: Specs

Created by: Phone:

Date: 12/4/2018

97721059 DDE 6-10 60 Hz





Note! All units are in [mm] unless otherwise stated. Disclaimer: This simplified dimensional drawing does not show all details.