

**Date:** 12/10/2018

Position | Count | Description

1 DDE 15-4



Product photo could vary from the actual product

Product No.: 98147390

DDE 15-4 PR-PV/T/C-X-31U7U7BG

The SMART Digital DDE is a compact positive displacement, diaphragm dosing pump with variable-speed drive (stepper motor) and intelligent control electronics with minimum energy consumption. The SMART Digital Dosing series operates at full stroke length to ensure optimum accuracy, priming and suction, even for degassing liquids. The duration of each discharge stroke varies according to the capacity set, resulting in optimum smooth and continuous discharge flow.

The click-stop mounting plate allows installation in three different positions without using any additional accessories. The dosing flow can be adjusted by means of an adjustment knob on a logarithmical scale from 0.1-100%.

The dosing head is composed of:

- Long lifetime and universal chemical resistant Full-PTFE diaphragm.
- Double ball valves for highest dosing accuracy.
- Deaeration valve for easy start-up.

#### Operation modes:

- Manual dosing from 0.1 to 100%.
- Pulse control (divisor function included).

### Other features:

- 100 % key (max. capacity), e.g. for deaearation.
- Operation mode switch key between manual and pulse.
- Status LEDs for pulse and manual.
- Mechanical lock to protect the pump against unauthorized access.

### Signal- Inputs/outputs:

- Input for pulse, external stop.
- Input for empty tank signal.
- 2 potential free output relays for max. 30 V AC/DC (configurable, alarm, low level, full stroke signal and pulse)

#### Controls:

Control variant: PR Ext. Stop input: NO

#### Liquid:

Pumped liquid: Water
Liquid temperature range: 14 .. 113 °F
Liquid temperature during operation: 68 °F
Density: 62.29 lb/ft³

#### Technical:

Type key: DDE 15-4 PR-PV/T/C-X-31U7U7BG

Max. Flow: 3.963 US gal/hour



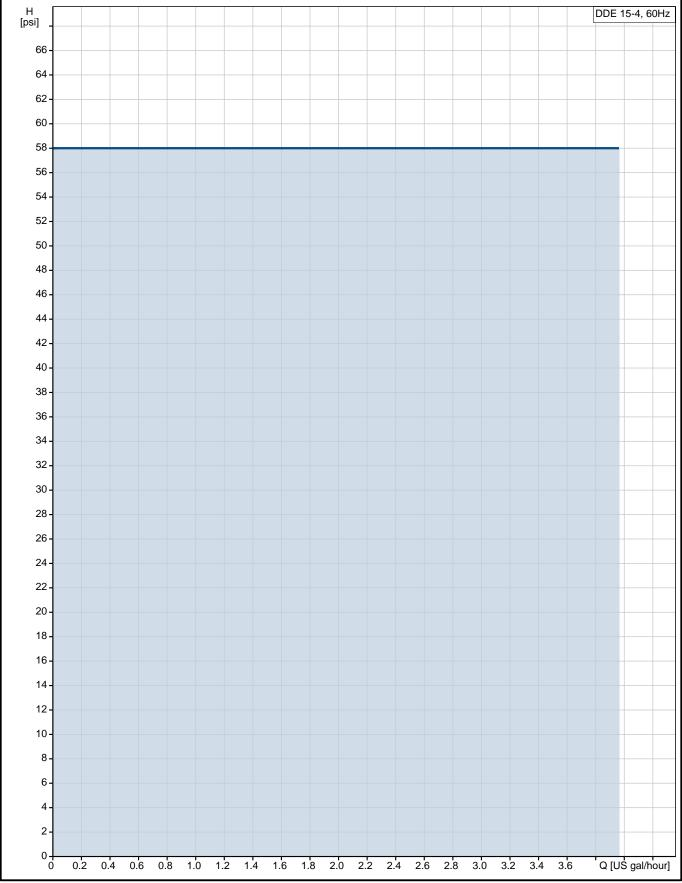
**Date:** 12/10/2018

Position Count | Description Min flow: 15.0 ml/h Turn-down ratio: 1:1000 CE,CSA-US,NSF61,RCM Approvals on nameplate: Valve type: Standard Maximum viscosity at 100 %: 50 mPas Maximum viscosity in slow mode 50 %: N/A mPas Maximum viscosity in slow mode 25 %: N/A mPas Accuracy of repeatability: 5 % Materials: Dosing head: PVDF (Polyvinylidene fluoride) Valve ball: Ceramic Gasket: **PTFE** Installation: Range of ambient temperature: 32 .. 113 °F Maximum operating pressure: 58 psi Installation set: NO Installation type: No installation set Pump inlet: 0.17x 1/4, 1/4x3/8, 3/8x1/2" Pump outlet: 0.17x 1/4, 1/4x3/8, 3/8x1/2" Max. Suction lift during operation: 19.69 ft Max. Suction lift during priming: 9.843 ft Electrical data: Maximum power input - P1: 19 W Main frequency: 60 Hz Rated voltage: 1 x 100-240 V Enclosure class (IEC 34-5): IP65 / NEMA 4X Length of cable: 4.922 ft Type of cable plug: USA, Canada Inrush current: 25A at 230V for 2ms Others: Net weight: 4.41 lb Gross weight: 6.62 lb



**Date:** 12/10/2018

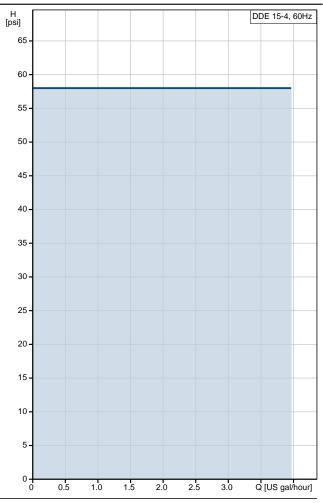
## 98147390 DDE 15-4 60 Hz




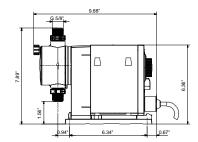


**Date:** 12/10/2018

Description General information:	Value
Product name:	DDE 15-4
Product No.: EAN:	98147390
Technical:	5711490474879
rechnical:	DDE 15.4
Type key:	DDE 15-4 PR-PV/T/C-X-31U7U7BG
Max. Flow:	3.963 US gal/hour
Min flow:	15.0 ml/h
Turn-down ratio:	1:1000
Approvals on nameplate:	CE,CSA-US,NSF61,RCM
Valve type:	Standard
Maximum viscosity at 100 %:	50 mPas
Maximum viscosity in slow mode 50 %:	
Maximum viscosity in slow mode 25 %:	N/A mPas
Accuracy of repeatability:	5 %
Materials:	
Dosing head:	PVDF (Polyvinylidene fluoride)
Valve ball:	Ceramic
Gasket:	PTFE
Installation:	
Range of ambient temperature:	32 113 °F
Maximum operating pressure:	58 psi
Installation set:	NO
Installation type:	No installation set
Pump inlet:	0.17x 1/4, 1/4x3/8, 3/8x1/2"
Pump outlet:	0.17x 1/4, 1/4x3/8, 3/8x1/2"
Max. Suction lift during operation:	19.69 ft
Max. Suction lift during priming:	9.843 ft
Liquid:	
Pumped liquid:	Water
Liquid temperature range:	14 113 °F
Liquid temperature during operation:	68 °F
Density:	62.29 lb/ft <sup>3</sup>
Electrical data:	
Maximum power input - P1:	19 W
Main frequency:	60 Hz
Rated voltage:	1 x 100-240 V
Enclosure class (IEC 34-5):	IP65 / NEMA 4X
Length of cable:	4.922 ft
Type of cable plug:	USA, Canada
Inrush current:	25A at 230V for 2ms
Controls:	
Control variant:	PR
Ext. Stop input:	NO
Others:	-
Net weight:	4.41 lb
Gross weight:	6.62 lb
Cross Wolgin.	0.02 10



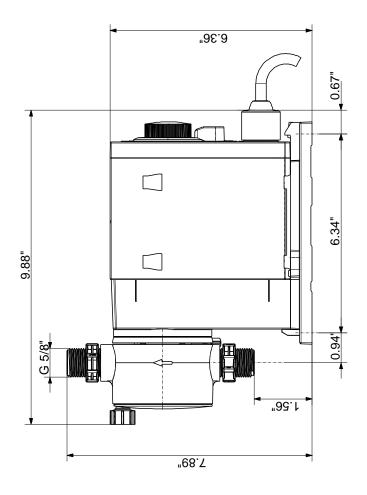


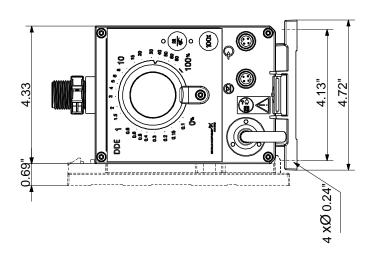




**Date:** 12/10/2018

# 98147390 DDE 15-4 60 Hz





Note! All units are in [mm] unless otherwise stated. Disclaimer: This simplified dimensional drawing does not show all details.