

Submittal Data

PROJECT:	UNIT TAG:		QUANTITY:	
	TYPE OF SERVICE:			
	THE OF CERTICE.			
REPRESENTATIVE:	SUBMITTED BY:		DATE:	
INCI NEOLIVIATIVE.	 OODIVIITIED DT.		DATE.	
ENGINEER:	APPROVED BY:	<u> </u>	DATE:	
LINGINLLIN.	AFFROVED DT.		DATE.	
CONTRACTOR:	ORDER NO.:		DATE:	
CONTRACTOR.	ONDER NO		DATE.	



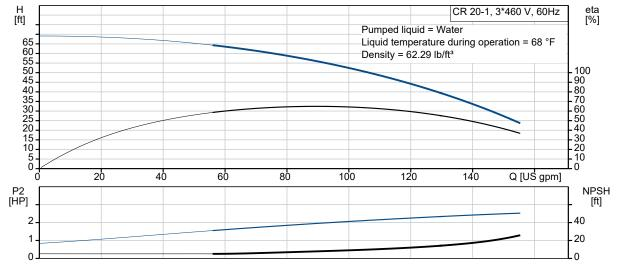
Product photo could vary from the actual product

CR 20-1 A-B-A-V-HQQV

Vertical, multistage centrifugal pump with suction and discharge ports on the same level. The pump head and base are in cast iron. All other wetted parts are in stainless steel (EN 1.4301)(AISI 304)

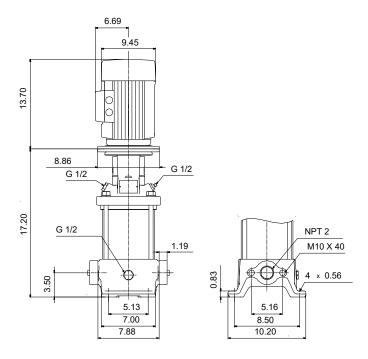
Conditions of Service			Pump Data			
Efficiency:		Max pre	essure at stated temperature:	145 psi / 194 °F		
Liquid:	Water	Liquid to	emperature range:	-4 194 °F		
Temperature:	68 °F	Maximu	m ambient temperature:	104 °F		
NPSH required:	ft	Shaft se	eal:	HQQV		
Specific Gravity:	1.000	Product	number:	99917739		

Motor Data				
Rated power - P2:	3 HP			
Rated voltage:	208-230/460 V			
Main frequency:	60 Hz			
Enclosure class:	IP55			
Insulation class:	F			
Motor protection:	NONE			
Motor type:	WEG			
Eff. 1/1:	86.5 %			





Submittal Data



Materials:

Base: Cast iron

Base: EN 1561 EN-GJL-200
Base: ASTM A48-25B
Impeller: Stainless steel

Impeller: AISI 304 Impeller: EN 1.4301

Material code: A Code for rubber: V



Date: 11/4/2021

Count | Description

1

CR 20-1 A-B-A-V-HQQV



Product No.: 99917739

Vertical, multistage centrifugal pump with inlet and outlet ports on same the level (inline). The pump head and base are in cast iron – all other wetted parts are in stainless steel. A cartridge shaft seal ensures high reliability, safe handling, and easy access and service. Power transmission is via a rigid split coupling. Pipe connection is via oval flanges with internal NPT threads.

The pump is fitted with a 3-phase, fan-cooled asynchronous motor.

Further product details

Steel, cast iron and aluminium components have an epoxy-based coating made in a cathodic electro-deposition (CED) process.

CED is a high-quality dip-painting process where an electrical field around the products ensures deposition of paint particles as a thin, well-controlled layer on the surface.

An integral part of the process is a pretreatment.

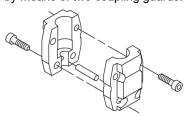
The entire process consists of these elements:

- 1) Alkaline-based cleaning.
- 2) Zinc phosphating.
- 3) Cathodic electro-deposition.
- 4) Curing to a dry film thickness 18-22 my m.

The colour code for the finished product is NCS 9000/RAL 9005.

Pump

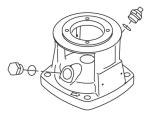
A standard split coupling connects the pump and motor shaft. It is enclosed in the pump head/motor stool by means of two coupling guards.



The pump head, pump head cover and flange for motor mounting is made in one piece. The pump head has a combined 1/2" priming plug and vent screw.



Date: 11/4/2021



The pump is fitted with a balanced O-ring seal unit with a rigid torque-transmission system.

This seal type is assembled in a cartridge unit which makes replacement safe and easy.

Due to the balancing, this seal type is suitable for high-pressure applications.

The cartridge construction also protects the pump shaft from possible wear from a dynamic O-ring between pump shaft and shaft seal.

Primary seal:

- Rotating seal ring material: silicon carbide (SiC)
- Stationary seat material: silicon carbide (SiC)

This material pairing is used where higher corrosion resistance is required. The high hardness of this material pairing offers good resistance against abrasive particles.

Secondary seal material: FKM (fluorocarbon rubber)

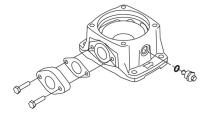
FKM has excellent resistance to oils and chemicals. Above 90 °C, FKM should only be used in media without water.



The shaft seal is screwed into the pump head.

The chambers and impellers are made of stainless-steel sheet. The chambers are provided with a PTFE neck ring offering improved sealing and high efficiency. The impellers have smooth surfaces, and the shape of the blades ensure a high efficiency.

The base is made of cast iron. The oval flanges are bolted to the base. The outlet side of the base has a drain plug. The pump is secured to the foundation by four bolts through the base plate.



Motor

The motor is a totally enclosed, fan-cooled motor with principal dimensions to IEC and DIN standards. The motor is flange-mounted with tapped-hole flange (FT).

Motor-mounting designation in accordance with IEC 60034-7: IM B 14 (Code I) / IM 3601 (Code II). Electrical tolerances comply with IEC 60034.



Date: 11/4/2021

Count | Description

The motor efficiency is classified as premium efficiency in accordance with EISA2007.

The motor does not incorporate motor protection and must be connected to a motor-protective circuit breaker which can be manually reset. The motor-protective circuit breaker must be set according to the rated current of the motor (I1/1).

The motor can be connected to a variable speed drive for adjustment of pump performance to any duty point. Grundfos CUE offers a range of variable speed drives. Please find more information in Grundfos Product Center.

Technical data

Liquid:

Liquid temperature range: -4 .. 194 °F Selected liquid temperature: 68 °F

Technical:

Materials:

Installation:

t max amb: 104 °F Maximum operating pressure: 145.04 psi

Max pressure at stated temperature: 145 psi / 194 °F

145 psi / -4 °F

Electrical data:

Power (P2) required by pump: 3 HP Starting current: 880-880 %

Controls:

Frequency converter: NONE

Others:

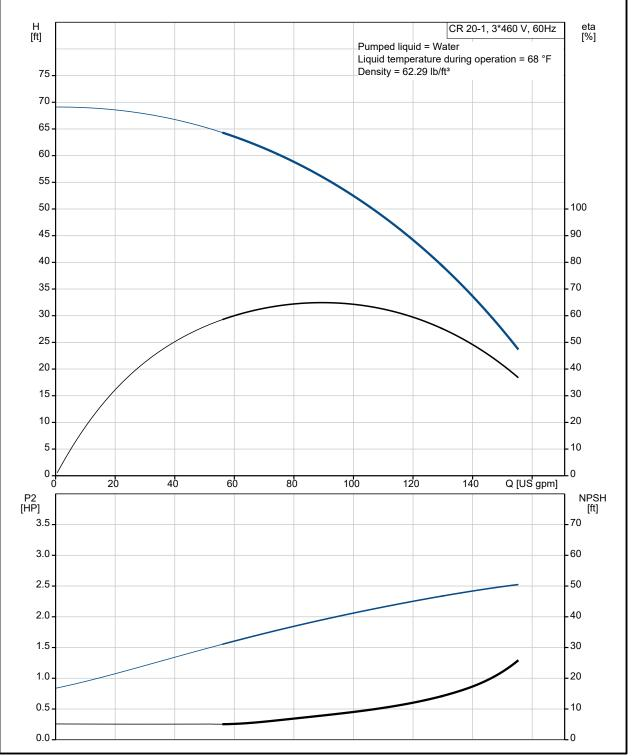
Country of origin: US

Custom tariff no.: 8413.70.2040



Date: 11/4/2021

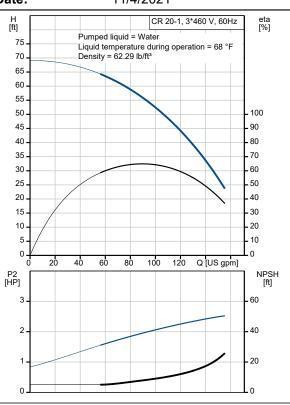
99917739 CR 20-1 A-B-A-V-HQQV 60 Hz

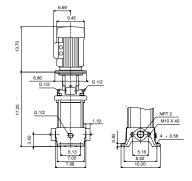


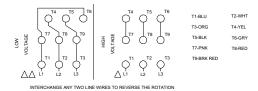


Date: 11/4/2021

Description	Value		
General information:			
Product name:	CR 20-1 A-B-A-V-HQQV		
Product No.:	99917739		
EAN:	5715114125611		
Technical:			
Rated pump speed:	3461 rpm		
Rated flow:	111 US gpm		
Rated head:	49.54 ft		
Maximum head:	66.93 ft		
Actual impeller diameter:	4.13 in		
Stages:	2		
Impellers:	1		
Number of reduced-diameter impellers:	0		
Low NPSH:	N		
Pump orientation:	Vertical		
Shaft seal arrangement:	Single		
Code for shaft seal:	HQQV		
Approvals:	CURUS		
Curve tolerance:	ISO9906:2012 3B		
Pump version:	Α		
Model:	Α		
Cooling:	IC 411		
Materials:			
Base:	Cast iron		
Base:	EN 1561 EN-GJL-200		
Base:	ASTM A48-25B		
Impeller:	Stainless steel		
Impeller:	EN 1.4301		
Impeller:	AISI 304		
Material code:	Α		
Code for rubber:	V		
Bearing:	SIC		
Installation:			
t max amb:	104 °F		
Maximum operating pressure:	145.04 psi		
Max pressure at stated temperature:	145 psi / 194 °F		
Max pressure at stated temperature:	145 psi / -4 °F		
Type of connection:	Oval / NPT(F)		
Size of suction port:	2 inch		
Size of outlet port:	2 inch		
Pressure rating for connection:	PN 10		
Flange size for motor:	182TC		
Connect code:	В		







Water

68 °F

-4 .. 194 °F

Liquid: Pumped liquid:

Liquid temperature range:

Selected liquid temperature:



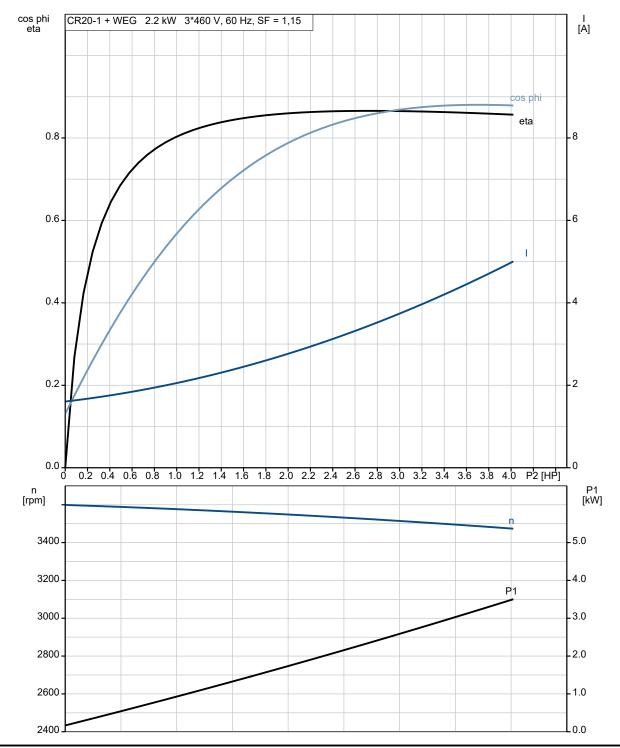
Date: 11/4/2021

Description	Value	
Density:	62.29 lb/ft³	
Electrical data:		
Motor standard:	NEMA	
Motor type:	WEG	
IE Efficiency class:	IE3 / NEMA Premium	
Rated power - P2:	3 HP	
Power (P2) required by pump:	3 HP	
Main frequency:	60 Hz	
Rated voltage:	3 x 208-230/460 V	
Service factor:	1.15	
Rated current:	8,12-7,34/3,67 A	
Starting current:	880-880 %	
Full load SF current:	8.44/4.22 A	
Cos phi - power factor:	0.87	
Rated speed:	3515 rpm	
IE efficiency:	IE3 86,5%	
Motor efficiency at full load:	86.5 %	
Motor efficiency at 3/4 load:	86.5 %	
Motor efficiency at 1/2 load:	84 %	
Number of poles:	2	
Enclosure class (IEC 34-5):	IP55	
Insulation class (IEC 85):	F	
Built-in motor protection:	NONE	
Motor Number:	99883243	
Controls:		
Frequency converter:	NONE	
Others:		
DOE Pump Energy Index CL:	0.91	
Net weight:	159 lb	
Gross weight:	176 lb	
Shipping volume:	8.26 ft³	
Country of origin:	US	
Custom tariff no.:	8413.70.2040	



Date: 11/4/2021

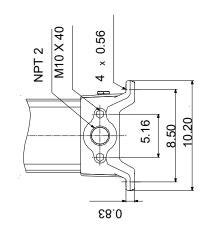
99917739 CR 20-1 A-B-A-V-HQQV 60 Hz

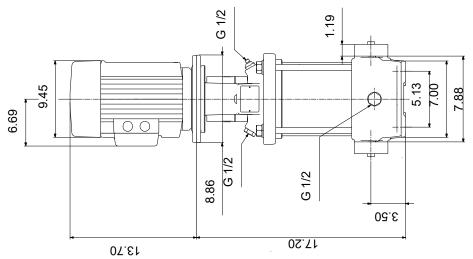




Date: 11/4/2021

99917739 CR 20-1 A-B-A-V-HQQV 60 Hz





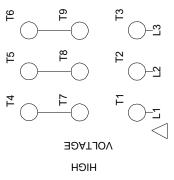
Note! All units are in [in] unless otherwise stated. Disclaimer: This simplified dimensional drawing does not show all details.

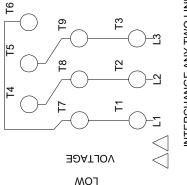


Date:

11/4/2021

99917739 CR 20-1 A-B-A-V-HQQV 60 Hz





INTERCHANGE ANY TWO LINE WIRES TO REVERSE THE ROTATION

All units are [in] unless otherwise presented.