Submittal Data

PROJECT:	UNIT TAG:	QUANTITY:
	TYPE OF SERVICE:	
REPRESENTATIVE:	SUBMITTED BY:	DATE:
ENGINEER:	APPROVED BY:	DATE:
CONTRACTOR:	ORDER NO.:	DATE:
REPRESENTATIVE: ENGINEER: CONTRACTOR:	SUBMITTED BY: APPROVED BY:	DATE:

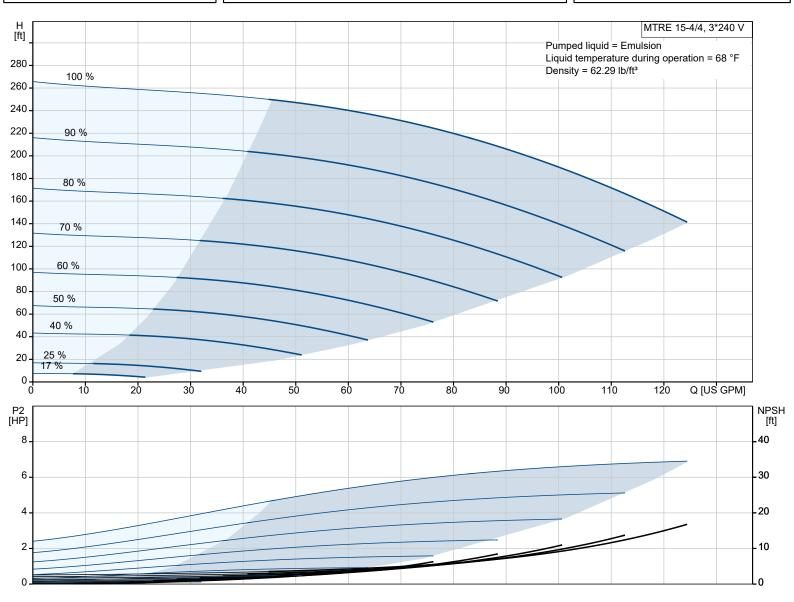


MTRE 15-4/4 A-WB-A-HUUV

Vertical multistage centrifugal pump with integrated frequency converter designed for tank top mounting and for pumping of cooling lubricants and cutting oils for machine tools, cooling applications, industrial liquid transfer and similar applications.

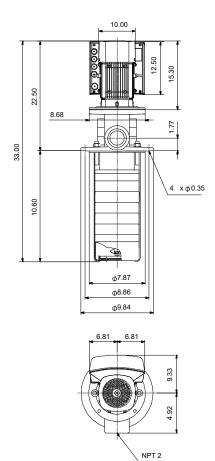
Note! Product picture may differ from actual product

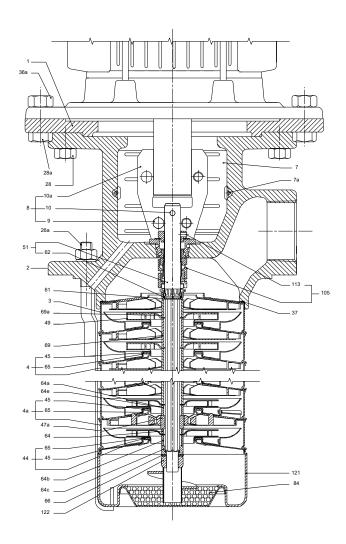
Conditions of Service		Pump Data		Motor Data	
Efficiency: Liquid: Temperature: NPSH required: Specific Gravity:	% Emulsion 68 °F ft 1.000	Max pressure at stated temp: Liquid temperature range: Maximum ambient temperature: Shaft seal: Product number:	363 psi / 194 °F 14 194 °F 104 °F HUUV 99528839	Rated power - P2: Rated voltage: Mains frequency: Enclosure class: Insulation class: Motor protection: Motor type: Eta 1/1:	7.5 HP 200-240 V 60 Hz IP55 F ELEC 132F 90.2 %





Submittal Data





Materials:

Impeller:
Impeller:
Impeller:
Material code:

Stainless steel AISI 304 EN 1.4301 A



01/05/2023

Date:

Qty. | Description

1

MTRE 15-4/4 A-WB-A-HUUV



Product No.: 99528839

Multistage, immersible, self-priming, centrifugal pump for vertical installation in tanks etc. The pump head and base are in cast iron – all other wetted parts are in stainless steel. The pump has the following characteristics:

- Dimensions according to DIN 5440.
- Impellers, intermediate chambers and spline shaft are made of Stainless steel.
- Mechanical shaft seal according to EN 12756.
- Power transmission via sintered metal split coupling.

A cartridge shaft seal ensures high reliability, safe handling, and easy access and service.

The pump is fitted with a 3-phase, fan-cooled, permanent-magnet, synchronous motor.

The motor includes a frequency converter and PI controller in the motor terminal box. This enables continuously variable control of the motor speed, which again enables adaptation of the performance to a given requirement. The operating panel on the motor terminal box features a four-inch TFT display, push-buttons and the Grundfos Eye indicator.

The display gives an intuitive and user-friendly interface to all functions.

The push-buttons are used to navigate through the menu structure to access pump and performance data on site and enable setting of required setpoint as well as setting of pump to "Min." or "Max." operation or to "Stop".

The Grundfos Eye indicator on the operating panel provides visual indication of pump status:

"Power on": Motor is running (rotating green indicator lights) or not running (permanently green indicator lights)

rpm

- "Warning": Motor is still running (rotating yellow indicator lights) or has stopped (permanently yellow indicator lights)
- "Alarm": Motor has stopped (flashing red indicator lights).

Communication with the pump is also possible by means of Grundfos GO Remote (accessory). The remote control enables further settings as well as reading out of a number of parameters such as "Actual value", "Speed", "Power input" and total "Power consumption".

The terminal box has a number of inputs and outputs enabling the motor to be used in advanced applications where many inputs and outputs are required:

- two dedicated digital inputs
- three analog inputs, 0(4)-20 mA, 0-5 V, 0-10 V, 0.5-3.5 V
- 5 V voltage supply to potentiometer and sensor
- one analog output, 0-10 V, 0(4)-20 mA
- two configurable digital inputs or open-collector outputs
- two Pt100/Pt1000 inputs
- LiqTec, dry-running protection sensor input
- · Grundfos Digital Sensor input and output
- 24 V voltage supply for sensors
- two signal-relay outputs (potential-free contacts)
- GENIbus connection
- interface for Grundfos CIM fieldbus module.

Immersion depth:	10.6 in
Controls: Frequency converter:	Built-in
Liquid: Pumped liquid: Liquid temperature range: Selected liquid temperature: Density:	Emulsion 14 194 °F 68 °F 62.29 lb/ft ³
Technical: Pump speed on which pump data Rated flow: Rated head: Chambers:	a are based: 3467 90.3 US GPM 206 ft 4



Qty. | Description

Date: 01/05/2023

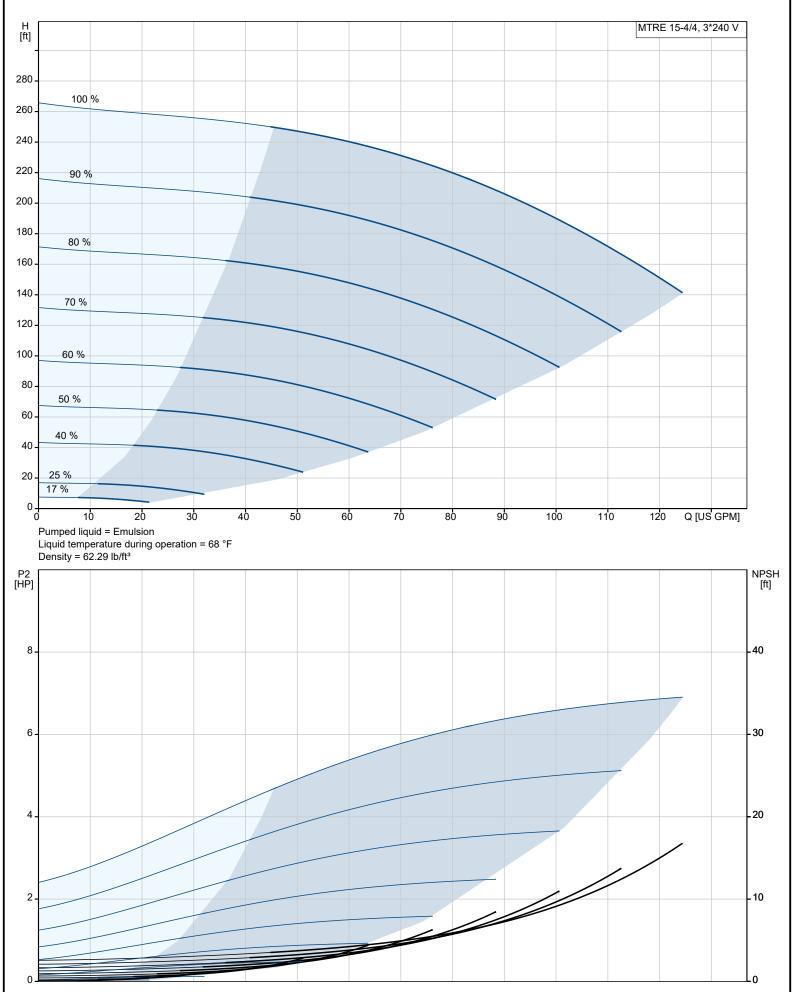
a.y.	Beeenption	
1	Drainage back to tank: Pump orientation: Code for shaft seal: Approvals: Approvals for motor: Energy approvals for motor:	N Vertical HUUV CE CE, RCM, cURus, IE5, IES2,UKCA, SEPRO CE
	Curve tolerance: Cable gland entry:	ISO9906:2012 3B 1 x NPT 3/4" + 5 x NPT 1/2"
	Materials: Pump head:	Cast iron EN 1561 EN-GJL-200 ASTM A48-25B
	Impeller:	Stainless steel EN 1.4301 AISI 304
	Installation:	
	t max amb:	104 °F
	Maximum operating pressure:	362.59 psi
	Max pressure at stated temp:	363 psi / 194 °F
	Type of connection: Size of outlet connection:	NPT(F) 2 inch
	Immersion depth:	10.6 in
	Flange size for motor:	213TC
	Electrical data:	
	Motor standard:	NEMA
	Motor type:	132F
	Rated power - P2:	7.5 HP
	Mains frequency: Suitable for 50/60 Hz:	60 Hz N
	Rated voltage:	3 x 200-240 V
	Service factor:	1.15
	Rated current:	20.0-16.6 A
	Cos phi - power factor:	0.94
	Rated speed:	360-4000 rpm
	IE Efficiency class:	IE5
	Motor efficiency at full load:	90.2 %
	Enclosure class (IEC 34-5):	IP55 F
	Insulation class (IEC 85): Motor No:	Г 99301703
	Cable gland entry:	1 x NPT 3/4" + 5 x NPT 1/2"
	Others:	
	Terminal box position:	6
	Minimum efficiency index, MEI ≥:	
	Net weight:	148 lb
	Gross weight:	212 lb
	Shipping volume:	16.9 ft ³
	Country of origin: Custom tariff no.:	US 8413.70.2040
		0+10.10.20+0



01/05/2023

Date:

99528839 MTRE 15-4/4 A-WB-A-HUUV 60 Hz



Company name: Created by: Phone:

		Date: 01/05/2023
Description	Value	H [ft]
General information:		280
Product name:	MTRE 15-4/4 A-WB-A-HUUV	260
Product No:	99528839	240
EAN number:	5713830566305	220 _ 90 %
Technical:		200
Pump speed on which pump data are based:	3467 rpm	180 - 80 %
Rated flow:	90.3 US GPM	160
Rated head:	206 ft	140 70 %
Chambers:	4	120
Impellers:	4	100 _ 60 %
Number of reduced-diameter impellers:	0	80 50 %
Drainage back to tank:	Ν	40 %
Pump orientation:	Vertical	
Code for shaft seal:	HUUV	20 - 25 %
Approvals:	CE	0 20 40 60 80 100 Q [US GPM]
Approvals for motor:	CE, RCM, cURus, IE5, IES2,UKCA, SEPRO	Pumped liquid = Emulsion Liquid temperature during operation = 68 °F
Energy approvals for motor:	CE	Density = 62.29 lb/ft ³ P2 NPS
Curve tolerance:	ISO9906:2012 3B	P2 [HP] NPSI [ft]
Pump version:	A	
Model:	A	8
Cable gland entry:	A 1 x NPT 3/4" + 5 x NPT 1/2"	
Materials:		6
Pump head:	Cast iron	
Pump head:	EN 1561 EN-GJL-200	
Pump head:	ASTM A48-25B	4 20
-		- / / /
Impeller:	Stainless steel	2
Impeller:	EN 1.4301	
Impeller:	AISI 304	
Material code:	A	
Installation:		à
t max amb:	104 °F	
Maximum operating pressure:	362.59 psi	
Max pressure at stated temp:	363 psi / 194 °F	
Type of connection:	NPT(F)	
Size of outlet connection:	2 inch	
Immersion depth:	10.6 in	
Flange size for motor:	213TC	4 × • 0 35
Connect code:	WB	
Liquid:		
Pumped liquid:	Emulsion	
Liquid temperature range:	14 194 °F	g 186 g 184
Selected liquid temperature:	68 °F	H 681 H 681 H
Density:	62.29 lb/ft ³	
Electrical data:		
Motor standard:	NEMA	
Motor type:	132F	
Rated power - P2:	7.5 HP	
Mains frequency:	60 Hz	
Suitable for 50/60 Hz:	N	
Rated voltage:	3 x 200-240 V	
Service factor:	1.15	
Rated current:	20.0-16.6 A	
Cos phi - power factor:	0.94	
Rated speed:	360-4000 rpm	
IE Efficiency class:	IE5	
Motor efficiency at full load:	90.2 %	
Enclosure class (IEC 34-5):	IP55	
Insulation class (IEC 85):	F	
Built-in motor protection:	ELEC	
Motor No:	99301703	(000) (00) (0) (
		1 (200ma) 7 pao 1 av
Cable gland entry:	1 x NPT 3/4" + 5 x NPT 1/2"	
Controls:	Crentical	
Control panel:	Graphical	



Date:

01/05/2023

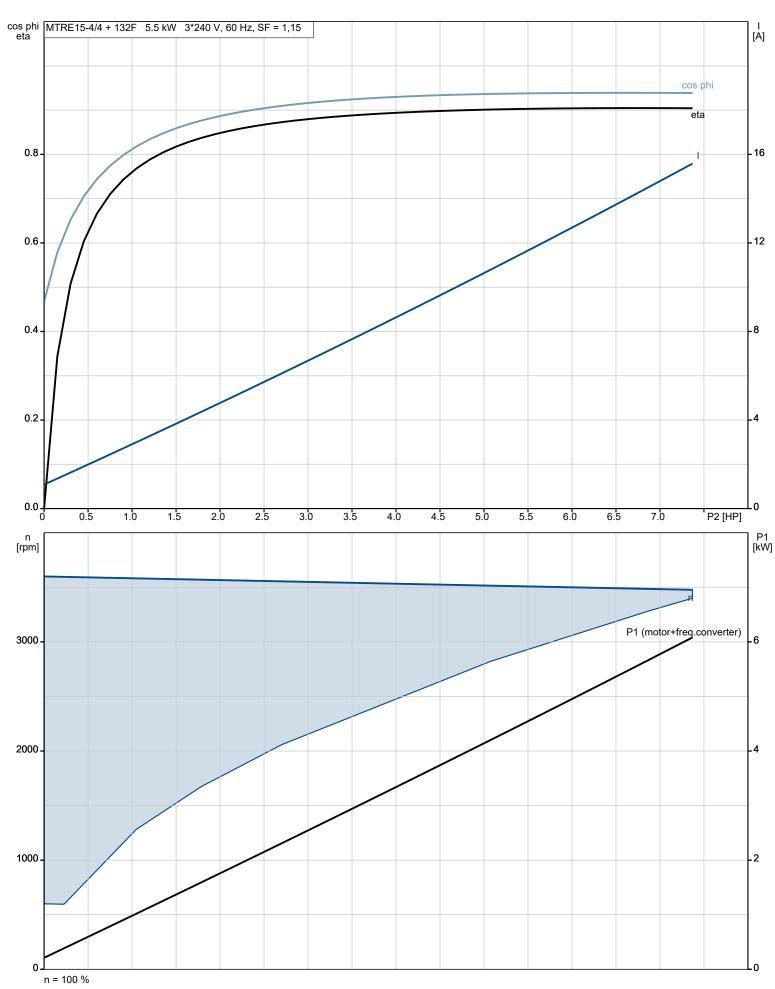
Description	Value
Function Module:	FM300 - Advanced
Frequency converter:	Built-in
Others:	
Terminal box position:	6
Minimum efficiency index, MEI ≥:	0.70
Net weight:	148 lb
Gross weight:	212 lb
Shipping volume:	16.9 ft ³
Country of origin:	US
Custom tariff no.:	8413.70.2040



Date:

01/05/2023

99528839 MTRE 15-4/4 A-WB-A-HUUV 60 Hz

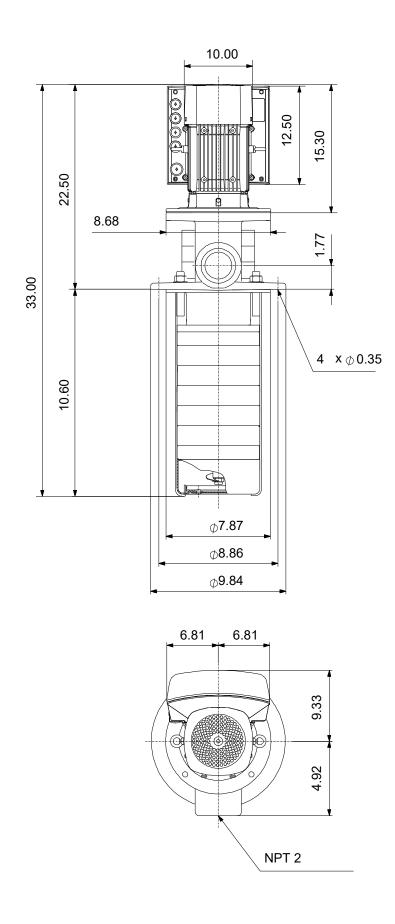


Company name: Created by: Phone:

Date:

01/05/2023

99528839 MTRE 15-4/4 A-WB-A-HUUV 60 Hz



Note! All units are in [in] unless others are stated. Disclaimer: This simplified dimensional drawing does not show all details.

Company name: Created by: Phone:

01/05/2023

Date:

99528839 MTRE 15-4/4 A-WB-A-HUUV 60 Hz

